



Duke of Wellington Avenue, Royal Arsenal Riverside, SE18 £646 per week, £2,800 per month + fees

🛋 2 Bedrooms 🛛 🛱 2 Bathrooms 🕮 Furnished

A modern apartment with direct River views set in a sought-after riverside development.. Located less than a five-minute walk from Woolwich Arsenal DLR Woolwich Tube Line and National Rail stations. EPC B

Please click here for full detail

Property features

2 x Double Bedrooms with large built-in Wardrobes | 2 x Luxury Bathrooms (1 En-suiteShower Rooms) | Open Plan Large Reception with Dining Area / Large Windows | Fully Fitted Kitchen Integrated with Well-Known Appliances | Bespoke Furnishing | EPC-B | Internal Area : 812 Sq Ft | 24 Hours Concierge Service and 24 Hours CCTV security | Large Storage area | Moments to Woolwich DLR, Tube line and CrossRail station

For more information about this property, please call our Woolwich branch on

020 8051 0700

Redress & Client Money Protection : Benham and Reeves are members of The Property Ombudsman redress scheme and have Client Money protection with ARLA Propertymark. You can find more information on our website at https://www.benhams.com/membership/






























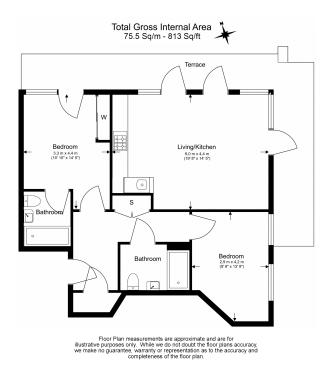


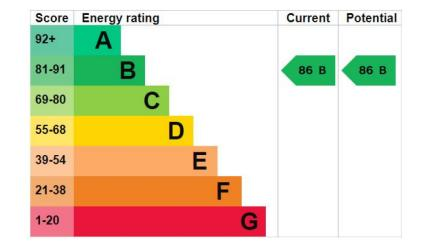


Duke of Wellington Avenue, Royal Arsenal Riverside, SE18

www.benhams.com

£646 per week, £2,800 per month + fees





London branches open six days a week Mon - Sat

Canary Wharf | City | Colindale | Dartmouth Park | Ealing | Fulham Hammersmith | Hampstead | Highgate | Hyde Park | Kensington | Kew Knightsbridge | Nine Elms | Shoreditch | Southall | Surrey Quays Wapping | Wembley | White City | Woolwich

International offices

China | Hong Kong SAR | India | Indonesia | Qatar | Malaysia | Middle East | Pakistan Singapore | South Africa | Thailand | Turkey



