

# **Gladwin Tower, Wandsworth Road, Nine Elms, SW8** Asking Price: £950,000





A stunning two bedroom, two bathroom apartment situated on the twentieth floor of Gladwin Tower, part of the Nine Elms Point development. The property spans a generous 985 sq. ft. and comprises a large open-plan living room opening onto a private balcony with stunning views across the city. The kitchen is fully fitted with dishwasher, microwave, fridge/freezer and wine cooler. The principal bedroom features an en-suite bathroom and good storage. There is a second double bedroom served by a full family sized bathroom.


The residents benefit from 24-hour concierge, residents' gym, a cinema screening room, business lounge and landscaped courtyards.

Nine Elms Point development by Barratt London, is part of a unique regeneration project of the last remaining Central London's industrial district and is located in Zone 1, close to the River Thames and the new US and Dutch embassies.

Nine Elms Point is next door to the Nine Elms Tube extension (Northern line) as well as being close to the excellent transport services of Vauxhall that includes rail, tube and bus links as well as a river taxi pier at St George Wharf. Vauxhall is served by the Victoria line and National Rail services.







## Gladwin Tower, Wandsworth Road, Nine Elms, SW8







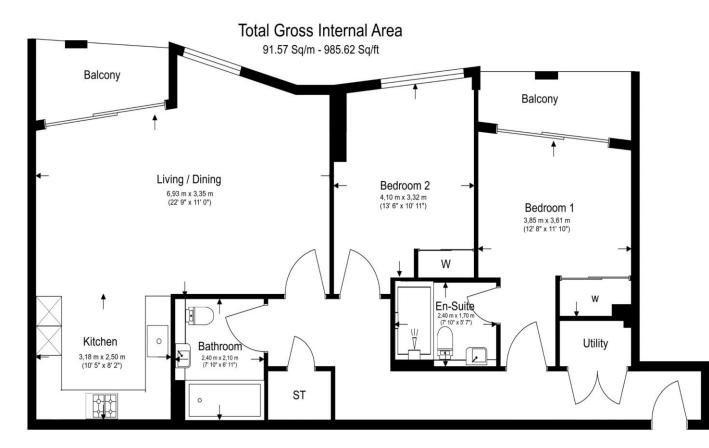


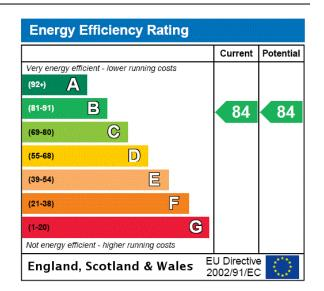
### **Property Features:**

- Two Bedrooms
- Two Bathrooms
- 985 Square Feet (Approx.)
- 20th Floor
- Private Balcony
- Underfloor Heating/Comfort Cooling
- 24 Hour Concierge, Business Lounge, Residential Gym
- Nine Elms Station (Zone 1)

## Gladwin Tower, Wandsworth Road, Nine Elms, SW8







\*

Floor Plan measurements are approximate and are for illustrative purposes only. While we do not doubt the floor plans accuracy, we make no guarantee, warranty or representation as to the accuracy and completeness of the floor plan.



#### Terms & Conditions:

These particulars are for guidance purposes only and do not form part of an offer or contract.

Asking Price:	£950,000
Tenure:	Leasehold Expires 14/02/3012 Approximately 986 Years Remaining
Ground Rent:	£730.00 (per annum) for the year 2025
Service Charge:	£6,117.18 (per annum) for the year 2025
Anticipated Rent:	£3,750.00 pcm Approx. 4.7 % Yield

### Viewings:

All viewings are by appointment only through our Nine Elms Office.

Our reference: CHN250012

T: 020 3282 3700 E: nineelms.sales@benhams.com W: www.benhams.com

Disclaimer: These particulars are for guidance purposes only and do not form part of an offer or contract. Whilst care has been taken in their preparation, Benham and Reeves or the vendor shall not be held responsible for any inaccuracies. You should not rely on statements by Benham and Reeves Ltd in the particulars or by word of mouth or in writing as being factually accurate about the property, its condition or its value. Any areas, measurements or distances are approximate. The text, photographs and plans are for guidance only. The photographs appearing in these particulars show only certain parts of the property at the time when the photographs were taken. It should not be assumed that the property has all or any of the necessary planning permission, building regulation consent approval or other required consents for it previous, present or future intended usage. Any intending purchasers must satisfy themselves by inspection or by taking appropriate professional advice. Benham and Reeves Ltd has not rested any of the equipment, fittings or facilities.

London | Canary Wharf | City | Colindale | Dartmouth Park | Ealing | Fulham | Hampstead Hammersmith | Highgate | Hyde Park | Kensington | Kew | Knightsbridge | Nine Elms Surrey Quays | Shoreditch | Wembley | Wapping | White City | Woolwich

