

Brunswick House, Regatta Lane, Fulham Reach, W6 Offers in excess of: £1,050,000



2 Bedroom (s) 🛁 2 Bathroom (s) O- Leasehold

Right To Park A bright and spacious two bedroom apartment situated in the award winning Fulham Reach development that spans an approximate 1068 square feet and is positioned on the fourth floor of Brunswick House.

The accommodation comprises an open-plan reception room leading to private balcony via floor to ceiling doors. There is a fully fitted kitchen with integrated appliances and the main bedroom features fitted wardrobes and a marble en-suite bathroom. The property benefits from a luxury finish and storage throughout.

Residents of the Fulham Reach development enjoy access to an array of amenities including 24-Hour concierge, gym, swimming pool, wine cellar and golf simulator. The property is a short distance from Hammersmith station (Zone 2) which is served by the Circle line, Piccadilly line and Hammersmith and City line.










Brunswick House, Regatta Lane, Fulham Reach, W6







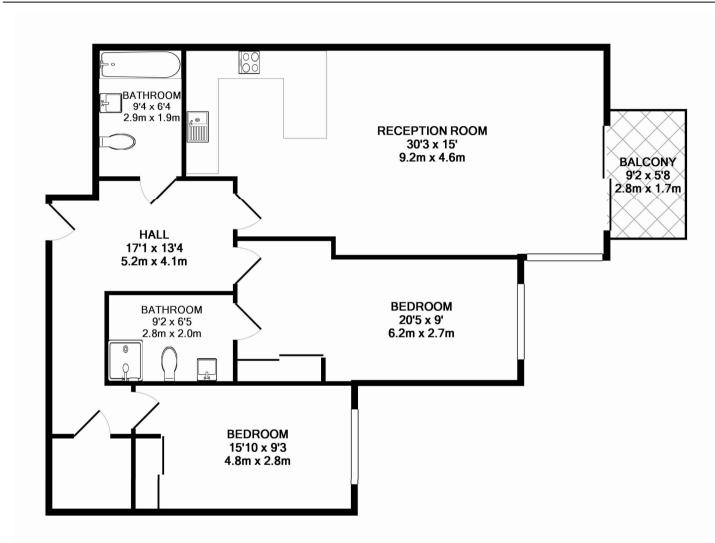


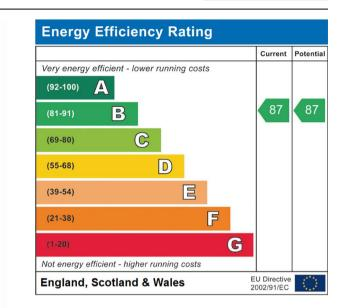
Property Features:

- Two Bedrooms
- Two Bathrooms
- 1068 Square Feet Approx.
- 4th Floor
- Private balcony with river view
- 24-Hour Concierge
- Gym, Swimming Pool and Spa Facilities
- Secure Underground Right to Park
- Hammersmith Station (Piccadilly Line. Zone 2)

Brunswick House, Regatta Lane, Fulham Reach, W6







W6 - 4 TH FLOOR TOTAL APPROX. FLOOR AREA 1068 SQ.FT. (99.2 SQ.M.)

Whilst every attempt has been made to ensure the accuracy of the floor plan contained here, measurements of doors, windows, rooms and any other items are approximate and no responsibility is taken for any error, omission, or mis-statement. This plan is for illustrative purposes only and should be used as such by any prospective purchaser. The services, systems and appliances shown have not been tested and no guarantee as to their operability or efficiency can be given Made with Metropix ©2015





Terms & Conditions:

These particulars are for guidance purposes only and do not form part of an offer or contract.

Offers in excess of:	£1,050,000
Tenure:	Leasehold Expires 15/02/3011 Approximately 986 Years Remaining
Ground Rent:	£450.00 (per annum) Review Period: 20 years Next Increase: 2031 Increase: Double
Service Charge:	£9,518.92 (per annum) to June 2024
Anticipated Rent:	£4,000.00 pcm Approx. 4.6% Yield

Viewings:

All viewings are by appointment only through our Nine Elms Office.

Our reference: NIN210021

T: 020 3282 3700 E: nineelms.sales@benhams.com W: www.benhams.com

Disclaimer: These particulars are for guidance purposes only and do not form part of an offer or contract. Whilst care has been taken in their preparation, Benham and Reeves or the vendor shall not be held responsible for any inaccuracies. You should not rely on statements by Benham and Reeves Ltd in the particulars or by word of mouth or in writing as being factually accurate about the property, its condition or its value. Any areas, measurements or distances are approximate. The text, photographs and plans are for guidance only. The photographs appearing in these particulars show only certain parts of the property at the time when the photographs were taken. It should not be assumed that the property has all or any of the necessary planning permission, building regulation consent approval or other required consents for it previous, present or future intended usage. Any intending purchasers must satisfy themselves by inspection or by taking appropriate professional advice. Benham and Reeves Ltd has not rested any of the equipment, fittings or facilities.

London | Canary Wharf | City | Colindale | Dartmouth Park | Ealing | Fulham | Hampstead Hammersmith | Highgate | Hyde Park | Kensington | Kew | Knightsbridge | Nine Elms Surrey Quays | Shoreditch | Wembley | Wapping | White City | Woolwich

