

Brook Square, Woolwich, SE18

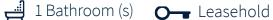
Asking Price: £260,000



Brook Square, Woolwich, SE18



1 Bedroom (s)



A spacious one bedroom apartment located in Brook Square, Woolwich. Situated on the first floor and spanning an approximate 650 square feet, this modern apartment comprises a separate living room and kitchen. A well proportioned double bedroom, featuring an en-suite shower room and a modern 3-piece family bathroom. Additional benefits include Juliet balcony, wooden flooring in the living room and an allocated parking space. The flat also has additional storage.

This development is set within close proximity to all the shopping amenities of Woolwich offering a range of restaurants, supermarkets and local gyms in area, as well as being positioned within 8 mins bus journey of Woolwich Elizabeth line station, Woolwich DLR and train station. Woolwich town centre and bustling high street with chain and independent shops, health facilities including a pharmacy and GP are also close by. Brook Square is a development off Shooters Hill within easy reach of Blackheath mainline station, Kidbrooke Station and North Greenwich underground. Great transport links can take you to Blackheath village with its local bars and restaurants.

Property Features:

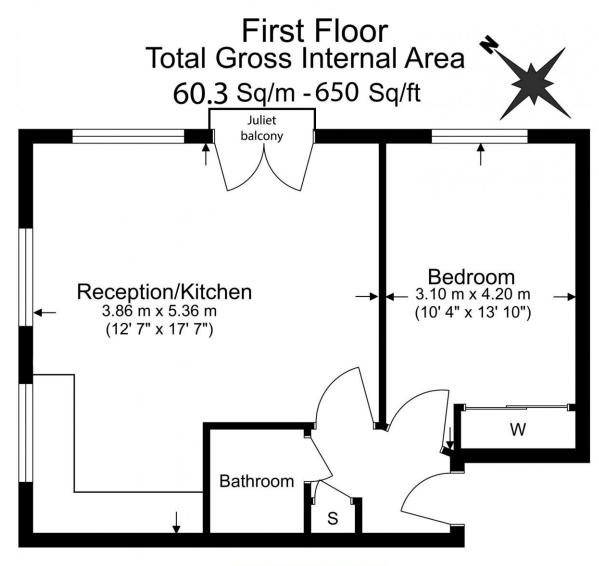
- Chain Free
- One Bedroom
- First Floor
- 650 Square Feet (Approx.)
- Juliet Balcony
- Flevator
- Allocated Parking Space
- Elizabeth Line Train Station Nearby
- Woolwich overground and DLR

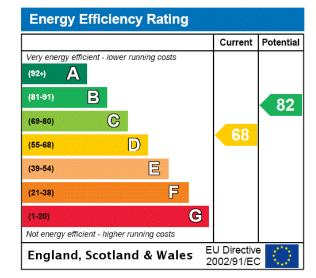












Benham Reeves

Floor Plan measurements are approximate and are for illustrative purposes only. While we do not doubt the floor plans accuracy, we make no guarantee, warranty or representation as to the accuracy and completeness of the floor plan.

Brook Square, Woolwich, SE18



Terms & Conditions:

These particulars are for guidance purposes only and do not form part of an offer or contract.

Asking Price: £260,000

Tenure: Leasehold

Expires 31/05/3001

Approximately 976 Years Remaining

Ground Rent: £100.00 (per annum)

for the year 2024

Service Charge: £2,830.51 (per annum)

for the year 2024 (including estate charges)

Anticipated Rent: £1,300.00 pcm

Approx. 6. % Yield

Viewings:

All viewings are by appointment only through our Woolwich Office.

Our reference: WOO240152

T: 020 8051 0700

E: woolwich.sales@benhams.com

W: www.benhams.com

Disclaimer: These particulars are for guidance purposes only and do not form part of an offer or contract. Whilst care has been taken in their preparation, Benham and Reeves or the vendor shall not be held responsible for any inaccuracies. You should not rely on statements by Benham and Reeves Ltd in the particulars or by word of mouth or in writing as being factually accurate about the property, its condition or its value. Any areas, measurements or distances are approximate. The text, photographs and plans are for guidance only. The photographs appearing in these particulars show only certain parts of the property at the time when the photographs were taken. It should not be assumed that the property has all or any of the necessary planning permission, building regulation consent approval or other required consents for it previous, present or future intended usage. Any intending purchasers must satisfy themselves by inspection or by taking appropriate professional advice. Benham and Reeves Ltd has not rested any of the equipment, fittings or facilities.







